

Installation Sheet LKSTA23 **3CCT Circular Surface Mounted LED**

These instructions should be read carefully and retained after installation for further reference and maintenance.

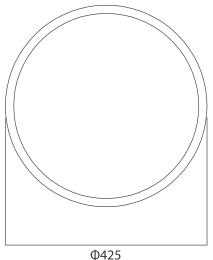
SAFETY

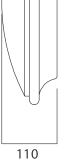
- Before installation, ensure that the mains supply to the luminaire is switched off and the circuit supply fuses are removed or circuit breaker turned off
- It is recommended that a gualified electrician is consulted or used for the installation of this luminaire and installed to the current edition of the IEE wiring regulations
- Check that the total load on the circuit, including this luminaire, does not exceed the rating of the circuit cable, fuse or circuit breaker

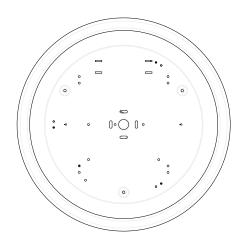
RATINGS

- This luminaire is of Class I construction and it does require an earth connection
- IP20 rated
- Working situation: -20°C to +25°C
- 220-240V AC rated
- CE Approved

DIMENSIONS:







TECHNICAL SPECIFICATIONS:

- Input Voltage: 220-240V/AC
- Wattage: 22W
- 3CCT Changeable (switch): 3000K/4000K/5000K
- CRI > 80
- IP Rating: IP20
- Protection Class: Class I
- Housing: Metal & Acrylic Diffuser
- Operating Temp.: -20°C to +25°C
- Dimensions: Diameter 425mm / depth 110mm
- Warranty: 5 years





INSTALLATION INSTRUCTIONS:

3CCT Circular Surface Mounted LED

Switch off the mains supply before installation.

